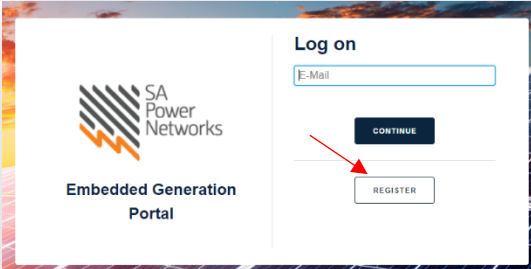
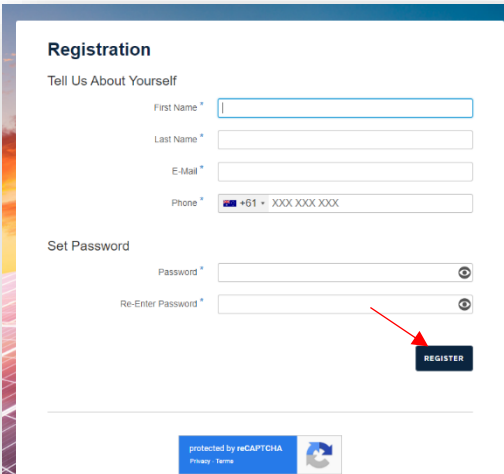


Register for the portal

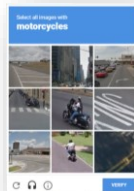
1. Use the “register” option on the login screen to create a portal account



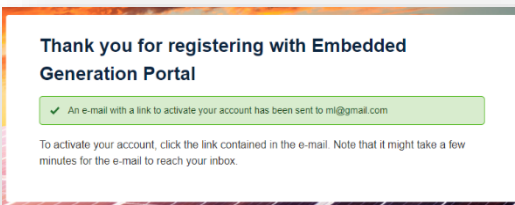
2. Enter your details. All fields are mandatory
3. Set a password
4. Click “Register”



5. Verify that you are not a robot



6. You will receive an email, with a link to verify your account



7. If you are an installer and require access to the installations, please also send an email to newenergyservices@sapowernetworks.com.au and provide your full name, preferred email address and your PGE number or CEC accreditation number.